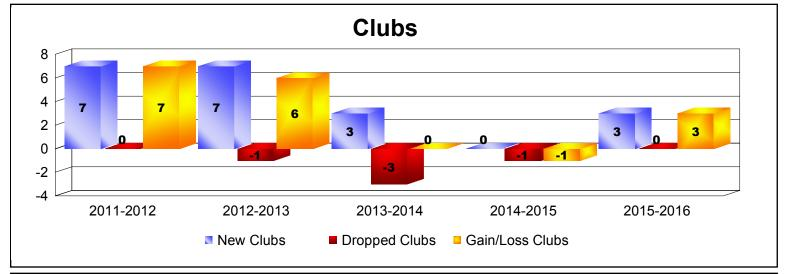
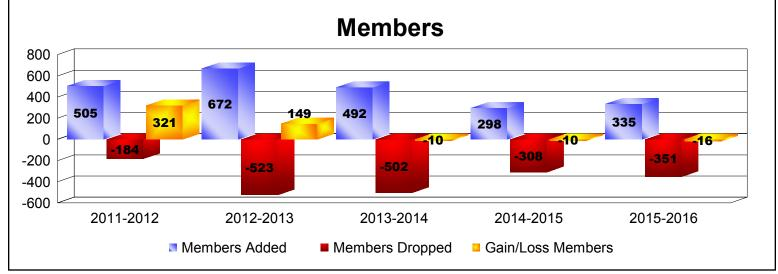
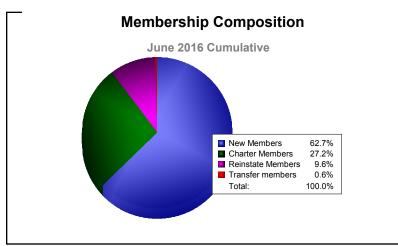
District 318 B

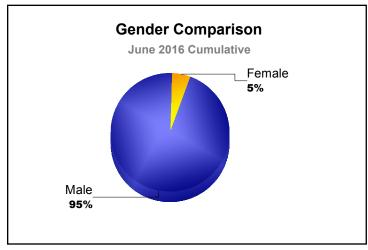
As of June 2016 Cumulative

Year	New Clubs	Dropped Clubs	Gain/ Loss Clubs	New Members	Charter Members	Reinstate Members	Transfer Members	Total Member Added	Total Members Dropped	Gain/ Loss Members
2011-2012	7	0	7	256	215	33	1	505	-184	321
2012-2013	7	-1	6	232	205	233	2	672	-523	149
2013-2014	3	-3	0	268	149	75	0	492	-502	-10
2014-2015	0	-1	-1	264	7	26	1	298	-308	-10
2015-2016	3	0	3	210	91	32	2	335	-351	-16
Average	4	-1	3	246	133	80	1	460	-374	87









MBR0065 Page 1 of 1 9/15/2016 10:44:54AM